Carried away with conveyors

conveyor systems are essential in many aspects of bulk handling operations



The splice of life: finger splicing – how going back to the old ways can help increase reliability and save costs

THE WEAKEST POINT


The area where the open ends of a conveyor belt are joined together to create one continuous loop (better known as the splice joint) is, almost without exception, the weakest point of any conveyor belt. In fact, it is estimated that nearly 80% of all transshipment conveyor stoppages are caused by splice joint problems. Because of the potential loss of output, as well as the safety implications caused by splice joint failure, it has always been critically important to maximize the strength and long-term durability of the joint.

The most popular method of making a

splice joint is the use of vulcanized splicing, which can be either a hot or cold (glue) splice. Within this, the two most common techniques used to create a vulcanized splice joint is the step splice and the finger splice. Historically, finger splicing was the favoured technique. Although it remains standard practice for joining solid woven belts used underground and for most mono fabric ply and dual ply rubber belting, the use of the standard step splice technique has now become the most popular because they are generally easier and quicker to make. But has this been at the expense of reliability and longer term cost effectiveness? Here, Dunlop Conveyor Belting's chief application engineer, Rob van Oijen, provides reasons why in many cases a return to finger splicing can improve reliability and reduce downtime.

HANDLING THE DEMANDS


Over the years, I have witnessed customers expending a great deal of time and effort trying to choose the correct specification of belt for their critical conveyor applications. Painstaking calculations and lengthy inspections are carried out to identify the specification that will maximize output and achieve the longest belt



lifecycle. However, much less consideration is often given to the installation of the belt and, in particular, what is the best kind of splice joint to use. All too often, this can result in a critical error. While the quality of the belt is paramount, the type and quality of the splice is equally important.

It can be easy to forget that industrial

conveyor belt splice joints need to be capable of handling several different demands. Firstly, the splice must withstand a wide range of changes in tension, including conditions where belt tension may reach levels of 150% of rated load. Other challenges that are placed on the splice joint include short transitions, 'S' drive arrangements and impact from heavy materials falling from height onto the joint. Added to that, there is the dynamic stress caused by the continual flexing over drums and pulleys. Even though a great deal of time and care may have been taken in calculating the correct belt specification and buying a good quality conveyor belt, it



ENGINEERING & EQUIPMENT

www.drycargomag.com


can all be easily wasted if the splice joint proves to be unreliable.


THE ADVANTAGES OF FINGER SPLICING

For those who may not be familiar with splicing terminology and techniques, a step splice requires the removal of one of the layers of fabric plies so that the two belt ends can be overlapped and then either cold glued or hot vulcanized together.

Finger splicing is where a zigzag pattern is cut into both sides of the belt ends, creating several interlocking 'fingers'. These fingers are carefully aligned, interlocked together and finally bonded using a hot vulcanising press to make a splice that is typically very strong and flat.

Regardless of the splice method or technique used, it is not physically possible to join a belt without some loss of longitudinal tensile strength. With this in mind, especially on more critical conveyors, it is important to optimize the strength of the splice joint. Although easier and some 30% faster to make, the main disadvantage of a standard step splice is that it will always create a proportional loss of tensile strength equivalent to one ply.







As can be seen in table I, a two-ply step splice only retains a maximum of 50% of the belts longitudinal tensile strength, a three-ply step joint can only achieve a maximum tensile strength of 67%. In contrast, the primary advantage of the finger splice method is that it retains up to 90% of the belt's 'static' tensile strength. Another area of advantage in favour of the finger splice is that, crucially, in dynamically stressed conditions (when the belt is working and under load) the finger splice is again vastly superior to a stepped splice in terms of resistance to dynamic failure.

MAXIMIZING SPEED AND ACCURACY

Although much is made of how much longer it takes to make a good quality finger splice, that is often more of a reflection on the skill of the person actually making the splice. Skill, experience and making the best use of available tools makes a big difference. For example, when preparing to make a finger splice it is a good practice to make use of dedicated templates with the finger shape predefined and ready to trace onto the belt. This helps to speed up the process and greatly improve accuracy.

Templates are not available for stepped splices so the accuracy depends much more on the skill and attention of the splicer who is measuring and cutting. The use of a template allows very accurate preparation and enables perfect alignment and matching and therefore the perfect splice between both belt ends.





The end-result is the achievement of maximum strength and durability.

POTENTIAL COST SAVINGS

When trying to establish the correct specification of belt for a specific conveyor. It is very important that the loss of longitudinal tensile strength is taken into consideration. Therefore, the calculation should always include the safety in the splice at the given efficiency. The much higher retention of tensile strength provided by a finger splice means that it may well be possible to install a lower and therefore less expensive specification.

For example, it could mean that a 630/3-ply belt could safely be fitted instead of the 630/4-ply that would otherwise be necessary if a step splice were being used. The superior strength and durability of finger splices also reduces the frequency to repair and re-splice. This is an important consideration because it can significantly lower both direct (actual repair) and indirect (lost output) costs.

Even greater economy can be achieved by significantly reducing belt repair and replacement costs on applications where belts are prone to being damaged. This is because using the finger splice means that specialist mono-ply and dual-ply belts such as Dunlop Ultra X and Dunlop UsFlex specifically designed to handle very tough working conditions can be used. Both belts have an outstanding resistance to ripping and tearing and impact, which makes them far more durable and longer lasting compared to conventional multi-ply belts. In fact, their strength is actually enhanced by the finger splice joint.

SUMMARY

Do not be put off by warnings from your service provider or the potentially higher initial outlay. As I touched on earlier, reluctance to make a finger splice is usually based on the skillset needed to complete the task rather than the suitability and benefits of the joint that the technique creates.

As for the 'higher' cost, I would argue that this is invariably compensated for many times over by the improved reliability and avoiding the need to fit a higher than necessary specification of belt in the first place. The cost of making the splice is a small fraction of the cost of a system shutdown or the many thousands that have will have been spent buying and installing the belt. In my view, it surely makes no sense to try and 'save' a few hundred euros by opting for the less durable step splice or by not having the work carried out by the most skilled service provider available.

ABOUT THE AUTHOR

Rob van Oijen is Manager Application Engineering for Dunlop Conveyor Belting in The Netherlands. He has specialized in conveyors for some 14 years, supporting businesses throughout Europe, Africa, the Middle East and South America.

